# 38 mm (1.5") photomultiplier

## 9845B series data sheet



#### 1 description

The 9845B is a 38 mm (1.5 ") diameter, ruggedised, end window photomultiplier with blue-green sensitive bialkali photocathode and 10 high gain, high stability, SbCs dynodes of circular focused design for fast timing and compactness.

## 2 applications

- · scintillation spectroscopy
- · x-ray diffractometers

#### 3 features

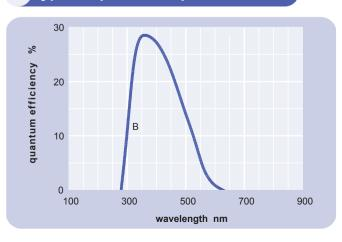
- · ruggedised
- high gain
- fast time response
- · good SER
- high pulsed linearity
- good pulse height resolution
- compact

#### 4 window characteristics

spectral range *(nm) refractive index (n <sub>d</sub> )	290 - 630 1.49
K (ppm) Th (ppb) U (ppb)	300 250 100

<sup>\*</sup> wavelength range over which quantum efficiency exceeds 1 % of peak

## 5 typical spectral response curves

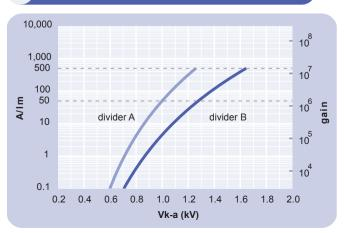


#### 6 characteristics

photocathode: bialkali				
active diameter	mm		32	
quantum efficiency at peak	%		28	
luminous sensitivity	μA/lm		65	
with CB filter		7	11	
with CR filter			1	
dynodes: 10CFSbCs				
anode sensitivity in divider A:	Λ //		<b>-</b> 0	
nominal anode sensitivity max. rated anode sensitivity	A/lm A/lm		50 500	
overall V for nominal A/lm	V		1000	1200
overall V for max, rated A/lm	V		1300	1200
gain at nominal A/lm	x 10 <sup>6</sup>		0.8	
dark current at 20 °C:	X 10		0.0	
dc at nominal A/Im	nA		0.1	5
dc at max. rated A/Im	nA		1	
dark count rate	s <sup>-1</sup>		200	
pulsed linearity (-5% deviation)	:			
divider A	mA		2	
divider B	mA		20	
pulse height resolution:	e.		•	
single electron peak to valley	ratio		2	
137 Cs with 11/8" x 11/8" Nal(TI)	%		7.5	
<sup>57</sup> Co with 1½8" x 1½8" Nal (TI)	%		11	
rate effect ( $I_a$ for $\Delta g/g=1\%$ ):	μΑ		20	
magnetic field sensitivity:				
the field for which the output				
decreases by 50 %	T 40 <sup>-4</sup>		4.0	
most sensitive direction	T x 10 <sup>-4</sup>		1.3	
temperature coefficient:	% °C <sup>-1</sup>		± 0.5	
timing: multi electron rise time	ns		5	
multi electron fwhm	ns		10	
transit time delay	ns		35	
weight:	g		35	
maximum ratings:	ŭ			
anode current	μΑ			100
cathode current	nA			75
gain	x 10 <sup>6</sup>			7.7
sensitivity	A/lm	0.0		500
temperature	°C	-30		60
V (k-a) <sup>(1)</sup>	V			1800
V (k-d1)	V			300
V (d-d) <sup>(2)</sup>	V kPa			300 202
ambient pressure (absolute)	Kra			202

<sup>(1)</sup> subject to not exceeding max. rated sensitivity (2) subject to not exceeding max rated V(k-a)

## typical voltage gain characteristics



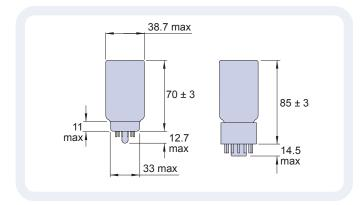
## voltage divider distribution

Α	150V R	 R	R	R	R	R	Standard
В	150V R	 R	R	R	2R	4R	High Pulsed Linearity

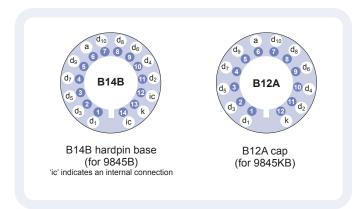
Characteristics contained in this data sheet refer to divider A unless stated otherwise.

#### external dimensions mm

The drawings below show the 9845B in hardpin format and the 9845KB with the B12A cap fitted.



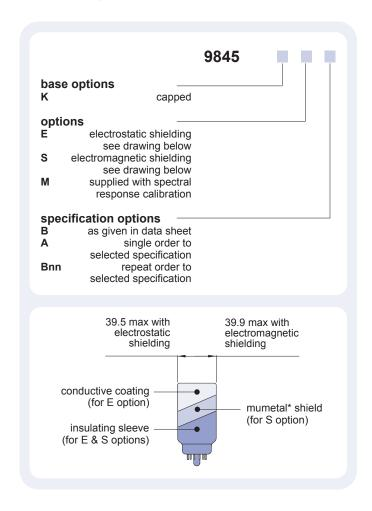
## base configuration (viewed from below)



Our range of B14B sockets is available to suit the hardpin base. Our range of B12A sockets is available to suit the B12A cap. Both socket ranges include versions with or without a mounting flange, and versions with contacts for mounting directly onto printed circuit boards.

## ordering information

The 9845B meets the specification given in this data sheet. You may order variants by adding a suffix to the type number. You may also order **options** by adding a suffix to the type number. You may order product with specification options by discussing your requirements with us. If your selection option is for one-off order, then the product will be referred to as 9845A. For a repeat order, ET Enterprises will give the product a two digit suffix after the letter B, for example B21. This identifies your specific requirement.



## voltage dividers

The standard voltage dividers available for these pmts are tabulated below:

	9845NB			d <sub>6</sub>			d <sub>9</sub> d	
C646A	C674A	2R	R	 R	R	R	R	R
C646B	C674B	2R	R	 R	2R	3R	4R	3R
C646C	C674C	150 V	R	 R	R	R	R	R
C646D	C674D	150 V	R	 R	2R	3R	4R	3R

 $R = 330 \text{ k}\Omega$ 

\*mumetal is a registered trademark of Magnetic Shield Corporation

**ET Enterprises Limited** 45 Riverside Way Uxbridge UB8 2YF United Kingdom tel: +44 (0) 1895 200880

fax: +44 (0) 1895 270873 e-mail: sales@et-enterprises.com web site: www.et-enterprises.com web site: www.electrontubes.com

**ADIT Electron Tubes** 300 Crane Street Sweetwater TX 79556 USA

tel: (325) 235 1418 toll free: (800) 521 8382 fax: (325) 235 2872 e-mail: sales@electrontubes.com

#### an ISO 9001 registered company

The company reserves the right to modify these designs and specifications without notice. Developmental devices are intended for evaluation and no obligation is assumed for future manufacture. While every effort is made to ensure accuracy of published information the company cannot be held responsible for errors or consequences arising therefrom.

