# 51 mm (2") photomultiplier 9658B series data sheet



#### 1 description

The 9658B is a 51mm (2") diameter end window photomultiplier with a prismatic widow for enhanced cathode sensitivity, S20 infra-red sensitive photocathode, and 11 high gain, high stability, SbCs dynodes of the long established venetian blind design providing a low afterpulse rate.

# 2 applications

- · photon counting of bio- and chemi-luminescent samples
- · SO and NO pollution monitoring
- · low light level detection

# 3 features

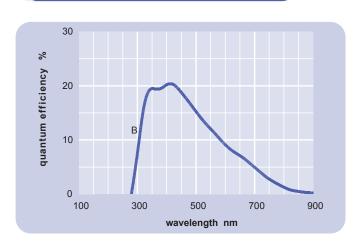
- extended infra-red sensitivity
- low operating voltage
- pin compatible with established type 9558B

#### 4 window characteristics

spectral range*(nm) refractive index (n₀)	290 - 900 1.49
K (ppm) Th (ppb) U (ppb)	300 250 100

<sup>\*</sup> wavelength range over which quantum efficiency exceeds

#### 5 typical spectral response curve

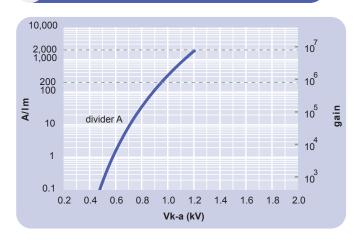


#### 6 characteristics


photocathode: S20 active diameter quantum efficiency at peak luminous sensitivity with CB filter with CR filter with IR filter dynodes: 11VBSbCs	mm % µA/lm	12	46 21 250 9 90 18	
anode sensitivity in divider A: nominal anode sensitivity max. rated anode sensitivity overall V for nominal A/Im overall V for max. rated A/Im gain at nominal A/Im	A/Im A/Im V V x 10 <sup>6</sup>		200 2000 950 1200 0.8	1400
dark current at 20 °C: dc at nominal A/Im dc at max. rated A/Im dark count rate pulsed linearity (-5% deviation	nA nA s <sup>-1</sup>		2 20 15000	20
divider A  rate effect ( I <sub>a</sub> for ∆g/g=1%):  magnetic field sensitivity:	mA μA		2 20	
the field for which the output decreases by 50 % most sensitive direction	T x 10 <sup>-4</sup>		1.7	
temperature coefficient:	% °C <sup>-1</sup>		± 0.5	
single electron rise time single electron fwhm transit time weight: maximum ratings:	ns ns ns g		10 22 65 190	
anode current cathode current gain	μΑ nA x 10 <sup>6</sup>			100 1000 8
sensitivity temperature V (k-a) <sup>(1)</sup> V (k-d1) V (d-d) <sup>(2)</sup> ambient pressure (absolute)	A/Im °C V V kPa	-80		2000 60 2300 450 300 202

subject to not exceeding max. rated sensitivity  $^{(2)}$  subject to not exceeding max rated V(k-a)

#### 7 typical voltage gain characteristics

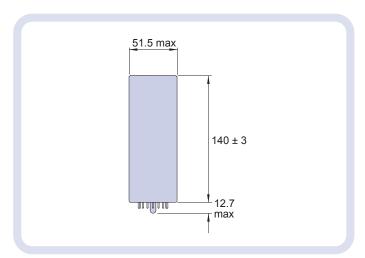


#### voltage divider distribution

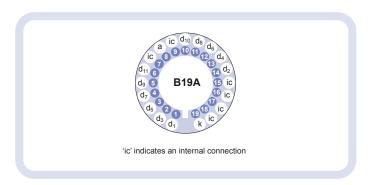


Characteristics contained in this data sheet refer to divider A unless stated otherwise.

#### external dimensions mm



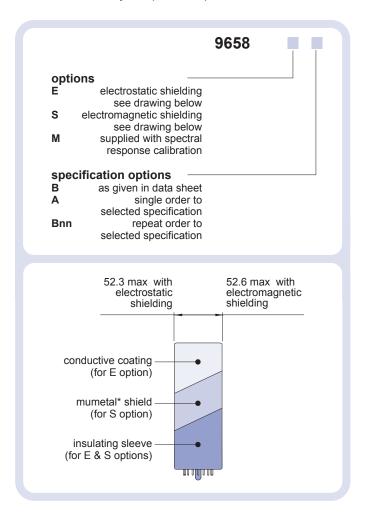
#### base configuration (viewed from below)



Our range of B19A sockets is available to suit the B19A hardpin base. The range includes versions with or without a mounting flange, and versions with contacts for mounting directly onto printed circuit boards.


#### ordering information

The 9658B meets the specification given in this data sheet. You may order variants by adding a suffix to the type number. You may also order **options** by adding a suffix to the type number. You may order product with specification options by discussing your requirements with us. If your selection option is for a one-off order, then the product will be referred to as 9658A. For a repeat order, ET Enterprises Limited will give the product a two digit suffix after the letter B, for example B21. This identifies your specific requirement.



### voltage dividers

The standard voltage dividers available for these pmts are tabulated below:



 $R = 330k\Omega$ 

\*mumetal is a registered trademark of Magnetic Shield Corporation

#### **ET Enterprises Limited** 45 Riverside Way Uxbridge UB8 2YF United Kingdom

tel: +44 (0) 1895 200880 fax: +44 (0) 1895 270873 e-mail: sales@et-enterprises.com web site: www.et-enterprises.com web site: www.electrontubes.com

### **ADIT Electron Tubes**

300 Crane Street Sweetwater TX 79556 USA tel: (325) 235 1418 toll free: (800) 399 4557 fax: (325) 235 2872

e-mail: sales@electrontubes.com

# an ISO 9001 and ISO 14001 registered company

The company reserves the right to modify these designs and specifications without notice. Developmental devices are intended for evaluation and no obligation is assumed for future manufacture. While every effort is made to ensure accuracy of published information the company cannot be held responsible for errors or consequences arising therefrom.

