29 mm (1.13") photomultiplier 9442B series data sheet



description

The 9442B is a 29 mm (1.13") diameter end window photomultiplier with plano-concave window, enhanced green sensitive bialkali photocathode and 10 high gain, high stability, SbCs dynodes of linear focused design for good linearity and timing. The 9442QB is a variant for applications requiring uv sensitivity.

applications

high energy physics studies

features

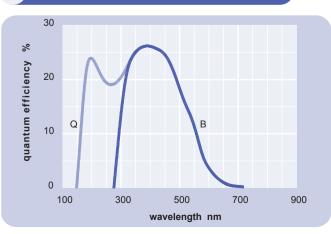
- low operating voltage
- good SER
- fast time response
- high pulsed linearity
- low afterpulse rate

window characteristics

	9442B borosilicate	9442QB* fused silica
spectral range**(nm) refractive index (n _d)	280 - 630 1.49	160 - 630 1.46
K (ppm) Th (ppb) U (ppb)	300 250 100	<10 <10 <10

 $^{^*}$ note that the sidewall of the envelope contains graded seals of high K content ** wavelength range over which quantum efficiency exceeds 1 % of peak

typical spectral response curves

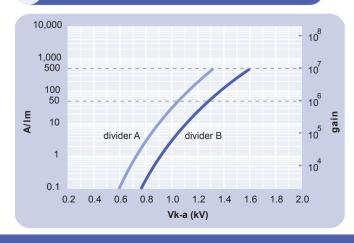


characteristics

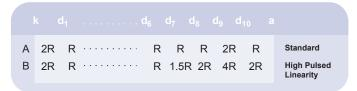
				max
photocathode: bialkali active diameter quantum efficiency at peak luminous sensitivity with CB filter with CR filter dynodes: 10LFSbCs	mm % µA/lm	7	25 26 90 11 5	
anode sensitivity in divider A: nominal anode sensitivity max. rated anode sensitivity overall V for nominal A/Im overall V for max. rated A/Im gain at nominal A/Im	A/lm A/lm V V x 10 ⁶		50 500 1050 1600 0.6	1400
dark current at 20 °C: dc at nominal A/Im dc at max. rated A/Im	nA nA s ⁻¹		0.1	2
dark count rate afterpulse rate: afterpulse time window pulsed linearity (-5 % deviation)	% µs	0.1	200	6.4
divider A divider B rate effect (I _a for ∆ g/g=1%): magnetic field sensitivity:	mA mA μA		10 70 20	
the field for which the output decreases by 50%	4			
most sensitive direction pulse height resolution: single electron peak to valley	T x 10 ⁻⁴		2.41.8	
temperature coefficient: timing: multi electron rise time	% °C ⁻¹		± 0.5	
multi electron fwhm single electron rise time single electron fwhm single electron jitter (fwhm) transit time delay weight:	ns ns ns ns ns		3 1.5 2 1.5 19 35	
maximum ratings: anode current cathode current	μA nA			100 50
gain sensitivity temperature V (k-a) ⁽¹⁾ V (k-d1) V (d-d) ⁽²⁾ ambient pressure (absolute)	x 10 ⁶ A/lm °C V V kPa	-30		6 500 60 1800 300 250 202

⁽¹⁾ subject to not exceeding max. rated sensitivity subject to not exceeding max rated V(k-a)

typical voltage gain characteristics

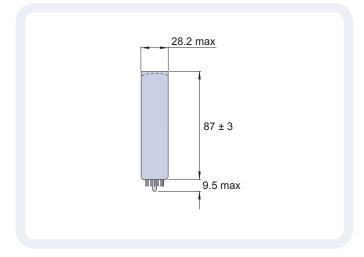


8 voltage divider distribution

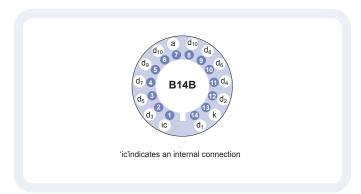


Characteristics contained in this data sheet refer to divider A unless stated otherwise.

9 external dimensions mm



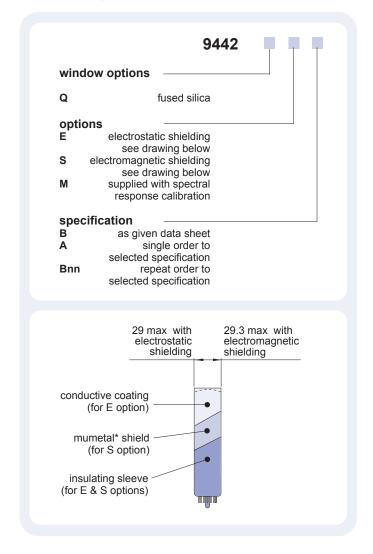
10 base configuration (viewed from below)



Our range of B14B sockets is available to suit the B14B hardpin base. The socket range includes versions with or without a mounting flange, and versions with contacts for mounting directly onto printed circuit boards.


11 ordering information

The 9442B meets the specification given in this data sheet. You may order **variants** by adding a suffix to the type number. You may also order **options** by adding a suffix to the type number. You may order product with **specification options** by discussing your requirements with us. If your selection option is for one-off order, then the product will be referred to as 9442A. For a repeat order, ET Enterprises will give the product a two digit suffix after the letter B, for example B21. This identifies your specific requirement.



12 voltage dividers

The standard voltage dividers available for these pmts are tabulated below:



 $R = 330k \Omega$

*mumetal is a registered trademark of Magnetic Shield Corporation

ET Enterprises Limited 45 Riverside Way Uxbridge UB8 2YF United Kingdom tel: +44 (0) 1895 200880

tel: +44 (Ŏ) 1895 200880 fax: +44 (O) 1895 270873 e-mail: sales@et-enterprises.com web site: www.et-enterprises.com ADIT Electron Tubes

300 Crane Street Sweetwater TX 79556 USA tel: (325) 235 1418 toll free: (800) 399 4557 fax: (325) 235 2872

e-mail: sales@electrontubes.com web site: www.electrontubes.com choose accessories for this pmt on our website

an ISO 9001 and ISO 14001 registered company

The company reserves the right to modify these designs and specifications without notice. Developmental devices are intended for evaluation and no obligation is assumed for future manufacture. While every effort is made to ensure accuracy of published information the company cannot be held responsible for errors or consequences arising therefrom.



© ET Enterprises Ltd, 2012 DS_ 9442B Issue 2 (13/03/12)