51 mm (2") photomultiplier

9428B series data sheet



1 description

The 9428B is a 51mm (2") diameter, end window photomultiplier with a magnesium fluoride window, blue-green sensitive bialkali photocathode and 10 high gain, high stability, SbCs dynodes of linear focused design for good linearity and timing.

It is supplied with spectral response data at specific wavelengths in the vacuum ultra-violet and with photon counting plateau curves showing the recommended voltage for photon counting applications.

2 applications

• fluorescence studies from 110 nm to 630 nm.

3 features

- · sensitive to vacuum ultra-violet
- high gain

- low operating voltage
- good SER

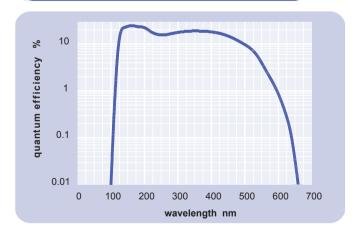
4 window characteristics

The plane of the window is cut perpendicular to its optical axis.

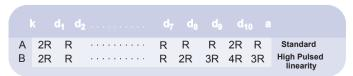
9428B magnesium floride				
spectral range (nm)* refractive index (n _d)	110 - 850 1.38			

^{*} wavelength range over which quantum efficiency exceeds 1 % of peak

5 typical spectral response curves



6 voltage divider distribution



note: Connect focus to d1

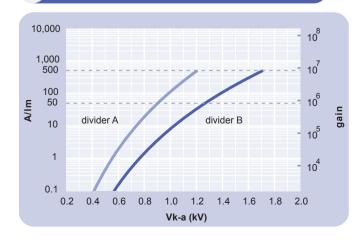
Characteristics contained in this data sheet refer to this divider unless otherwise stated.

7 characteristics

photocathode: bialkali active diameter quantum efficiency at peak luminous sensitivity with CB filter with CR filter dynodes: 10LFSbCs	mm % µA/lm	7	46 23 60 10 2	
anode sensitivity in divider A: nominal anode sensitivity max. rated anode sensitivity overall V for nominal A/Im overall V for max. rated A/Im gain at nominal A/Im	A/lm A/lm V V		50 500 900 1150 0.8	1100
dark current at 20 °C: dc at nominal A/Im dc at max. rated A/Im pulsed linearity (-5% deviation) divider A	nA nA): mA		0.3 3	1.5
divider B rate effect (I _a for ∆g/g=1%): magnetic field sensitivity:	mΑ μΑ		100 20	
the field for which the output decreases by 50 %	T v 10 ⁻⁴		1.0	
most sensitive direction temperature coefficient: timing:	T x 10 ⁻⁴ % °C ⁻¹		1.3 ± 0.5	
single electron rise time single electron fwhm transit time weight:	ns ns ns g		4 6.5 40 100	
maximum ratings: anode current cathode current	μA nA x 10 ⁶			100 100 8.3
gain sensitivity temperature V (k-a) ⁽¹⁾ V (k-d1) V (d-d) ⁽²⁾	A/lm °C V V	-30		8.3 500 60 2000 300 300
ambient pressure (absolute)	kPa			202

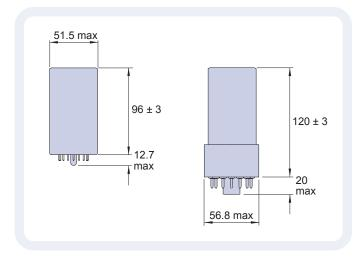
subject to not exceeding max. rated sensitivity subject to not exceeding max rated V(k-a)

8 typical voltage gain characteristics

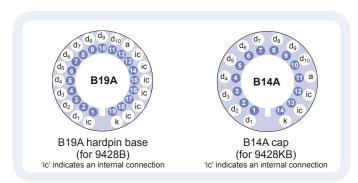


external dimensions mm

The drawings below show the 9428B in hardpin format and the 9428KB with the B14A cap fitted.



base configuration (viewed from below)



Our range of B19A sockets is available to suit the hardpin base. Our range of B14A sockets is available to suit the B14A cap. Both socket ranges include versions with or without a mounting flange, and versions with contacts for mounting directly onto printed circuit boards.

high voltage caution (when operating in vacuum)

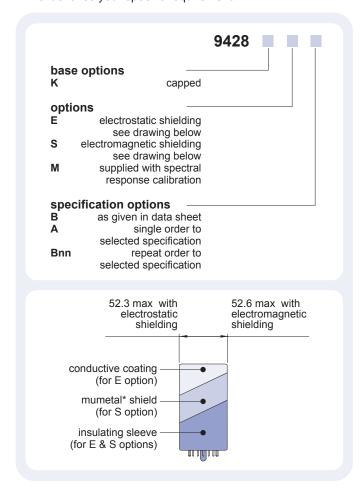
To avoid arc discharges between the photocathode and nearby grounded surfaces apply the HV only after hard vacuum has been attained, that is when the pressure is less than 10⁻³ torr. Failure to observe this precaution will destroy the pmt and invalidate the warranty.

handling instructions

The window of this pmt has been specially cleaned to give maximum efficiency. It should not be touched with fingers or allowed to come into contact with oil or grease. The window can be cleaned with isopropyl alcohol to remove oil deposits.

ordering information

The 9428B meets the specification given in this data sheet. You may order variants by adding a suffix to the type number. You may also order options by adding a suffix to the type number. You may order product with specification options by discussing your requirements with us. If your selection option is for one-off order, then the product will be referred to as 9428A. For a repeat order, ET Enterprises will give the product a two digit suffix after the letter B, for example B21. This identifies your specific requirement.



voltage dividers

The standard voltage divider available for types with a hardpin base is tabulated below:

						d ₉ d	
C647A	2R	R	 R	R	R	R	R
C647B	2R	R	 R	R	R	R	R
C647C	150 V	R	 R	2R	3R	4R	3R
C647D	150 V	R	 R	2R	3R	4R	3R

note: connect focus to d1 $R = 1 M\Omega$

*mumetal is a registered trademark of Magnetic Shield Corporation

ET Enterprises Limited 45 Riverside Way Uxbridge UB8 2YF United Kingdom tel: +44 (0) 1895 200880

fax: +44 (0) 1895 270873 web site: www.et-enterprises.com web site: www.electrontubes.com

ADIT Electron Tubes

300 Crane Street Sweetwater TX 79556 USA tel: (325) 235 1418 toll free: (800) 521 8382 fax: (325) 235 2872

e-mail: sales@et-enterprises.com e-mail: sales@electrontubes.com

an ISO 9001 registered company

The company reserves the right to modify these designs and specifications without notice. Developmental devices are intended for evaluation and no obligation is assumed for future manufacture. While every effort is made to ensure accuracy of published information the company cannot be held responsible for errors or consequences arising therefrom.

