29 mm (1.13") photomultiplier 9408B series data sheet



1 description

The 9408B is a 29 mm (1.13") diameter, end window photomultiplier with magnesium fluoride window, S20 infrared sensitive bialkali photocathode and 11 BeCu dynodes of linear focused design for extended linearity.

It is supplied with spectral response data at specific wavelengths in the vacuum ultra-violet and with photon counting plateau curves showing the recommended voltage for photon counting applications.

2 applications

fluorescence studies from 110 nm to 850 nm

3 features

· sensitive to vacuum ultra-violet light

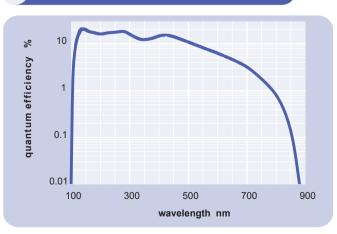
4 window characteristics

The plane of the window is cut perpendicular to its optical axis.

	9408B magnesium fluoride
spectral range (nm)* refractive index (n _d)	110 - 850 1.38

^{*} wavelength range over which quantum efficiency exceeds 1 % of peak

5 typical spectral response curves

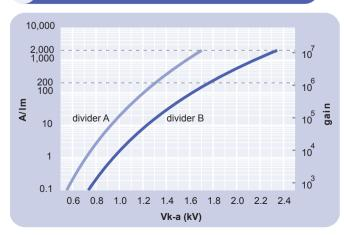


6 characteristics

				max
photocathode: S20 active diameter quantum efficiency at peak luminous sensitivity with CB filter with CR filter with IR filter dynodes: 11LFBeCu	mm % µA/lm	90	25 21 170 8 75 6	
anode sensitivity in divider A: nominal anode sensitivity max. rated anode sensitivity overall V for nominal A/Im overall V for max. rated A/Im qain at nominal A/Im	A/lm A/lm V V x 10 ⁶		200 2000 1300 1700	1800
dark current at 20 °C: dc at nominal A/Im dc at max. rated A/Im	nA nA		1 10	10
dark count rate pulsed linearity (-5% deviation) divider A divider B rate effect (I _a for △ g/g=1%): magnetic field sensitivity: the field for which the output decreases by 50 %	s ⁻¹ s mA mA μA		5000 50 150 1	
most sensitive direction	T x 10 ⁻⁴		1.6	
temperature coefficient: timing:	% °C ⁻¹		± 0.5	
single electron rise time single electron (fwhm) transit time weight:	ns ns ns g		3.5 5 30 50	
maximum ratings: anode current cathode current gain sensitivity	μΑ nA x 10 ⁶ A/lm	00		100 500 12 2000
temperature V (k-a) ⁽¹⁾ V (k-d1) V (d-d) ⁽²⁾ ambient pressure (absolute)	°C V V V kPa	-80		60 2000 300 300 202

subject to not exceeding max. rated sensitivity subject to not exceeding max rated V(k-a)

typical voltage gain characteristics

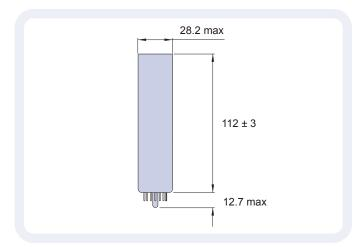


8 voltage divider distribution

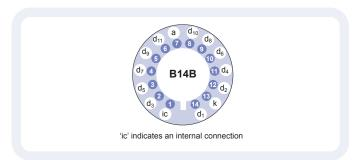
k d ₁ d ₂	
A 2R R	R R R R Standard
B 2R R	R 2R 3R 4R 3R High Pulsed Linearity

Characteristics contained in this data sheet refer to divider A unless stated otherwise.

9 external dimensions mm



10 base configuration (viewed from below)



Our range of B14B sockets, available for this series, includes versions with or without a mounting flange, and versions with contacts for mounting directly onto printed circuit boards.

11 high voltage caution

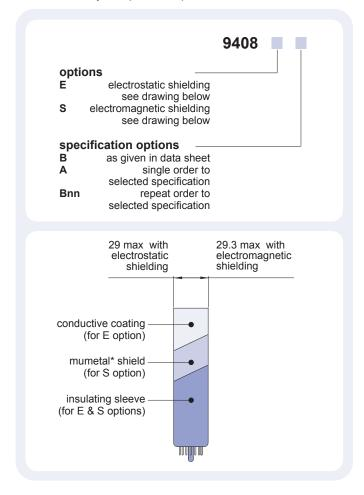
To avoid arc discharges between the photocathode and nearby grounded surfaces apply the HV only after hard vacuum has been attained, that is when the pressure is less than 10³ torr. Failure to observe this precaution will destroy the pmt and invalidate the warranty.

12 handling instructions

The window of this pmt has been specially cleaned to give maximum efficiency. It should not be touched with fingers or allowed to come into contact with oil or grease. The window can be cleaned with isopropyl alcohol to remove oil deposits.

13 ordering information

The 9408B meets the specification given in this data sheet. You may order **variants** by adding a suffix to the type number. You may also order **options** by adding a suffix to the type number. You may order product with **specification options** by discussing your requirements with us. If your selection option is for one-off order, then the product will be referred to as 9407A. For a repeat order, ET Enterprises will give the product a two digit suffix after the letter B, for example B21. This identifies your specific requirement.



14 voltage dividers

The standard voltage dividers available for these pmts are tabulated below:

						d ₁₀ d	
C637A	2R	R	 R	R	R	R	R
C637B	2R	R	 R	2R	3R	4R	3R
C637C	150 V	R	 R	R	R	R	R
C637D	150 V	R	 R	2R	3R	4R	3R

 $R = 330k\Omega$

*mumetal is a registered trademark of Magnetic Shield Corporation

ET Enterprises Limited 45 Riverside Way Uxbridge UB8 2YF United Kingdom tel: +44 (0) 1895 200880

tel: +44 (0) 1895 200880 toll free: (800) 399 4557 fax: +44 (0) 1895 270873 fax: (325) 235 2872 e-mail: sales@el-enterprises.com web site: www.el-enterprises.com web site: www.electrontubes.com

ADIT Electron Tubes
300 Crane Street
Sweetwater TX 79556 USA
tel: (325) 235 1418
toll free: (800) 399 4557
fax: (325) 235 2872
e-mail: sales@electrontubes.com

choose accessories for this pmt on our website

an ISO 9001 registered company

The company reserves the right to modify these designs and specifications without notice. Developmental devices are intended for evaluation and no obligation is assumed for future manufacture. While every effort is made to ensure accuracy of published information the company cannot be held responsible for errors or consequences arising therefrom.



© ET Enterprises Ltd, 2012 DS_ 9408B Issue 9 (23/01/12)